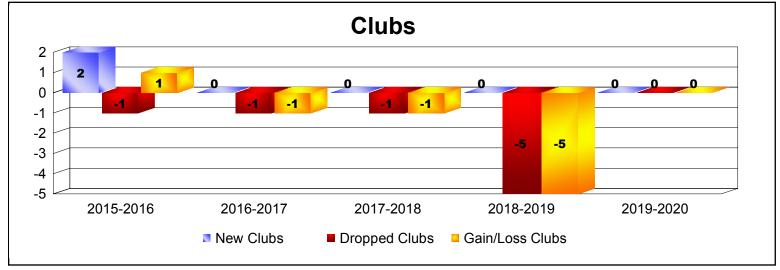
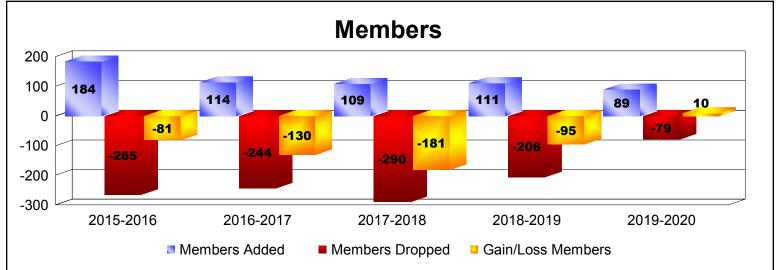
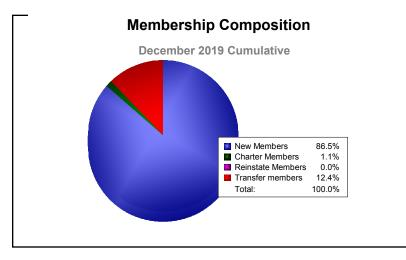
District 107 C

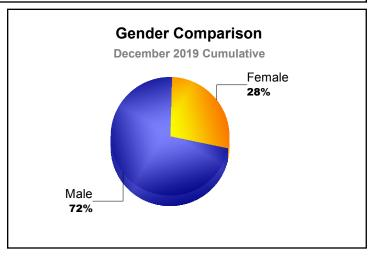
As of December 2019 Cumulative

Year	New Clubs	Dropped Clubs	Gain/ Loss Clubs	New Members	Charter Members	Reinstate Members	Transfer Members	Total Member Added	Total Members Dropped	Gain/ Loss Members
2015-2016	2	-1	1	108	47	1	28	184	-265	-81
2016-2017	0	-1	-1	103	4	1	6	114	-244	-130
2017-2018	0	-1	-1	101	2	1	5	109	-290	-181
2018-2019	0	-5	-5	98	2	2	9	111	-206	-95
2019-2020	0	0	0	77	1	0	11	89	-79	10
Average	0	-2	-1	97	11	1	12	121	-217	-95









MBR0065 Page 1 of 1 1/6/2020 4:32:25AM